

www.huttcity.govt.r

T 04 570 6666 F 04 569 4290



22 February 2022

Matthew Young

Tēnā koe Matthew,

Request for Information – Local Government Official Information and Meetings Act 1987

I refer to your official information request dated 28 January 2022, for the following:

Hutt City Council has budgeted \$3.25M in fy21/22 to deliver 'quick wins' in the city's cycling and micromobility programme. Can I please be provided with all planning that has occurred to date and an update on contracting/procurement for delivery of said plans for how the above funding (for fy21/22) will be utilised?

Similarly, Hutt City Council has also budgeted \$3.25M in fy22/23 for the same purposes. Can I also be provided with all planning that has occurred to date for how this funding will be utilised?

Hutt City Council has been working on alignment of its key programmes of work for the next few years. This is to ensure that we have an integrated transport system. As part of this, we will be looking at packaging projects together to complement the larger infrastructure projects, such as Riverlink, Tupua Horo Nuku, Te Ara Tupua and the upcoming Cross Valley Connections programme.

Planning for the micromobility programme is in its earliest stages, as set out in the attached document. This programme is subject to recruitment, and detailed planning will commence once we have resources on board.

The majority of funding in the 2021/22 year will be moved to the 2022/23 and 2023/24 years, when the programme is expected to be delivered.

Please note that this lettter may be published on the Council's website.

If you have any question regarding this response, please contact me at Jon.Kingsbury@huttcity.govt.nz.

Nāku noa, nā

Jon Kingsbury

Head of Transport

Maghy

Encl: Low-Cost Low Risk Program document

Low Cost Low Risk Programme

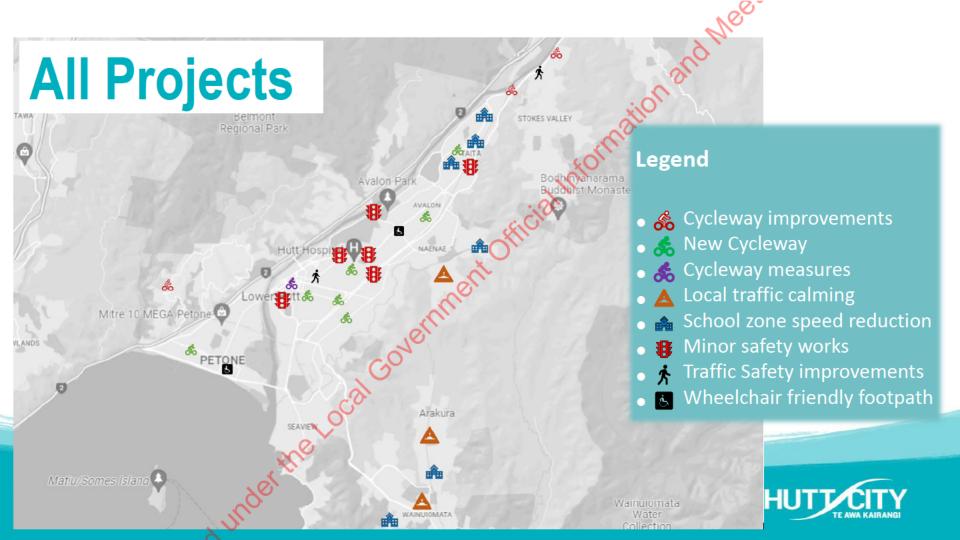


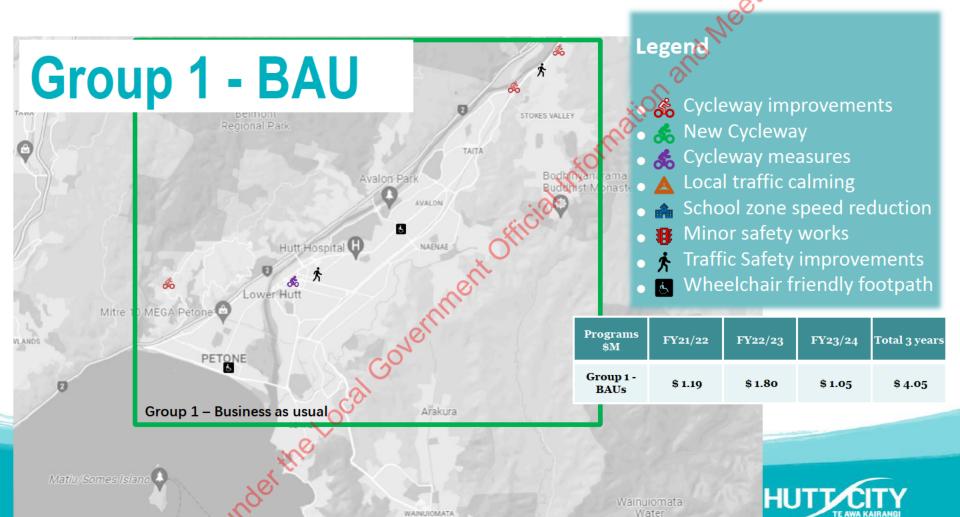


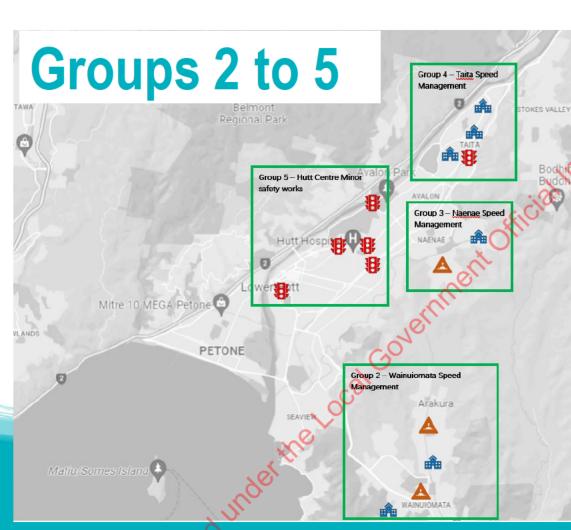
Low Cost Low Risk Program Total Budget Approved for FY 21/22 - FY23/24











Legend

Cycleway improvements

💰 New Cycleway

• 💰 Cycleway measures

A Local traffic calming

School zone speed reduction

, 😝 Minor safety works

 † Traffic Safety improvements

Mheelchair friendly footpath

Programs \$M	FY21/22	FY22/23	FY23/24	Total 3 years
Group 2 – SS Wainui	\$ 0.10	\$ 0.13	\$ 0.03	\$ 0.26
Group 3 – SS Naenae	\$ 0.10		\$ 0.30	\$ 0.13
Group 4 – SS Taita	\$ 0.60	\$ 0.28		\$ 0.34
Group 5 – SS CBD	\$ 0.30	\$ 1.08	\$ 0.05	\$ 1.43



Legend

Cycleway improvements

💰 New Cycleway

& Cycleway measures

A Local traffic calming

School zone speed reduction

Minor safety works

Wheelchair friendly footpath

Programs \$M	FY21/22	FY22/23	FY23/24	Total 3 years
Group 6 – MM Petone	\$ o.88	\$ 0.88		\$ 1.76
Group 7 – MM Waterloo	\$ 0.40	\$ 2.3 7	\$ 1.84	\$ 4.61
Group 8 – MM Hospital		\$ 0.10	\$ 0.56	\$ 0.66
Group 9 – MM Taita &	\$ o.85	\$ 1.33		\$ 2.18

■FY21/22 ■FY22/23





LCLR Budget

			<u> </u>	
LCLR Budget \$M	FY21/22	FY22/23	FY23/24	3Yrs
Cycling Micro-mobility Programme	\$2.23	\$4.88	\$2.40	\$9.51
Wheelchair Friendly Footpath Improvements	\$0 12	\$0.12	\$0.07	\$0.32
Minor Safety Work	\$0.30	\$1.33	\$0.05	\$1.68
Traffic Safety Improvements	\$0.36	\$0.40	\$0.00	\$0.76
Local Area Traffic Management	\$0.20	\$0.10	\$0.00	\$0.30
Cycleway Network Improvements	\$0.60	\$1.08	\$0.98	\$2.66
School Speed Zone	\$0.06	\$0.06	\$0.06	\$0.18
Total (\$3.88	\$ 7 .9 7	\$3.56	\$15.41



																				2	100	5				
																				9/	•					
																		^	0,							
	ri	∩riti	C		d			V			P	r		N	r	3 r	20),								
	•	Oliti	J	C	u			V						y			DI									
Stage	CARY	Activities /		FY21	/22			FY2	2/23			FY23	3/24		X	FY2	1/25			FY2	5/26			FY2	6/27	
Stage	CAFA	Items	Q1	Q2	Q3	Q4	Q1	Q2	Q3	Q4	Q1	Q2	Q3	Q4	Q1	Q2	Q3	Q4	Q1	Q2	Q3	Q4	Q1	Q2	Q3	Q4
Cross Va	Prioritised CVL Program Stage CAPX Activities / FY21/22 FY22/23 FY23/24 FY24/25 FY25/26 FY26/27 1tems Q1 Q2 Q3 Q4 Q1 Q3 Q4 Q1 Q2 Q3 Q4 Q1 Q3 Q4 Q1 Q2 Q3 Q4 Q1 Q2 Q3 Q4 Q1 Q3 Q4 Q1 Q2 Q3 Q4 Q1 Q3																									
Stage 1	\$26M	Active and PT Improvements),														
Stage 1	ŞZUIVI	Esplanade Active									X			- 10												
1.1	\$5M	Mode		1000000		30000 30000	4			- N		*******		999999								-	_			\square
1.2	\$10M	Hutt & Ewen Active Mode								3																
1.3	\$9M	Woburn - Melling connection							(0)																	
1.4	\$1M	PT Improvements						-,0																		
1.5	\$1M	Train Station Accessibility				ے	0																			
Stage 2	\$15M	Gracefield Interchange				Ò																				
		Cross Valley Link Road		*X	Ø																					



CVL Budget

CVL Budget \$M	FY21/22	FY22/23	FY23/24	3Yrs
Esplanade Active Mode	\$0.14	\$0.86	\$4.00	\$5.00
Hutt & Ewen Active Mode	\$0.12	\$0.50	\$1.00	\$1.62
Woburn - Melling Connection	OI,	\$0.20	\$0.60	\$0.80
PT Improvements	\$0.05	\$0.30	\$0.65	\$1.00
Train Station Accessibility	\$0.05	\$0.70	\$0.25	\$1.00
Total	\$0.36	\$2.56	\$6.50	\$9.42



Progress to date	18 Feb 2022				
Micro Mobility LCLR Projects	Progress update				
Kings Cres Active Mode improvements	Design completed, to be tendered for construction				
Stokes Valley to River Trail walking and cycling connection	Option development completed, concept design to be developed				
Waterloo to CBD walking and cycling connection	Option development started				
Petone Walking and Cycling Connection	Option development started				
The Esplanade walking and cycling connection	Option development started				
Wainuiomata LATM and schools speed management	Detailed designs started				
Micro mobility supporting measures and way finding	Investigation started				
Micro mobility and wheelchair accessibility	Program prioritisation development started				
Hutt and Ewen bridge active mode improvements	Point of Entry report started to confirm the funding				

